

Arizona Department of Gaming

ANNUAL REPORT

Fiscal Year 2021

ANNUAL REPORT

Table Of Contents

Page 01	Vision, Mission & Values
Page 02	Director's Message
Page 03	Agency Overview
Page 04	Event Wagering & Fantasy Sports Contests
Page 05	Agency Legislation
Page 06	Office of Administration
Page 07	Tribal Gaming
Page 20	Problem Gambling
Page 22	Racing
Page 35	Boxing & MMA
	Appendix A - Annual Report of Tribal Contributions
	Appendix B - Status of Tribal Gaming
	Appendix C - Racing Supporting Data

Statutory Requirements

In accordance with Arizona Revised Statutes (A.R.S.) § 5-601(G) and 5-104(P), the Arizona Department of Gaming (ADG) submits this consolidated annual report for Fiscal Year (FY) 2021. Pursuant to these statutes, ADG shall distribute the report to the Governor, the President of the Senate, Speaker of the House of Representatives, the Secretary of State, and each Tribe that has executed a compact with the state. ADG also will make this report available to the public online at azgaming.gov.

Arizona Department of Gaming

VISION

World-Class Gaming Regulation for a Stronger Arizona

MISSION

To ethically and effectively regulate gaming, horse racing, and unarmed combat sports, while ensuring that they are conducted in a socially responsible manner.

VALUES

We act with **integrity**; **Respect** one another and those we serve;
Strive for **excellence**;
Succeed through **diversity** and **teamwork**.

Director's Message

It is my privilege to submit the Arizona Department of Gaming (ADG) Annual Report for FY2021. This report summarizes our work to serve and protect the public, including visitors to Arizona, as well as our permittees and licensees.

Without a doubt, FY2021 brought with it new and exciting changes for ADG. Most notably was the largest gambling expansion in over 20 years — The signing of the amended Tribal-State Gaming Compacts and the legalization of off-reservation event wagering & fantasy sports.

In April of 2021, Governor Doug Ducey signed House Bill 2772 and the amended Tribal-State Gaming Compacts, strengthening the partnership between the State and Arizona Tribes while modernizing gaming in Arizona. These actions not only legalized a whole new slate of casino games for Arizona tribal casinos, it directed ADG to adopt rules and act as the primary regulator and enforcement body for event wagering and fantasy sports throughout the state.

This was no small task for the Department. Through feedback and collaboration from both the public & industry stakeholders, ADG was able to efficiently and responsibly set up event wagering & fantasy sports in less than five months — giving Arizonans the chance to responsibly enjoy these games in time for the kickoff of the NFL Football season.

While ADG staff went above and beyond to help set up event wagering & fantasy sports on an expedited timeline, there were still many other accomplishments to be proud of this year.

Our Racing Division worked diligently with stake-holders throughout the state to develop COVID-19 protcols for the resumption of live racing. This directly resulted in a sucessful meet this year at Turf Paradise, as well as the completion of Arizona Down's first full season of live racing. Additionally, Racing Division staff initiated the <u>Healthy Humans</u>, <u>Healthy Horses</u> track wellness program, which aims to address the growing substance abuse problem at



Arizona racetracks by supporting racing participants who may be suffering from the serious issue of addiction.

Sanctioned boxing & mixed martial arts events also resumed in the state, thanks to the hard work of the Boxing & MMA Division. They partnered with subject matter experts and industry stakeholders to develop COVID-19 protocols, safely allowing promoters and unarmed combat athletes to get back to work and do what they love.

Lastly, the Division of Problem Gambling (DPG) took steps to help best serve those who may struggle with gambling. In response to COVID-19, DPG was able provide online training opportunities for contracted problem gambling providers in the state and launched a new and improved website at problemgambling.az.gov, making it easier than ever for those who struggle with gambling to get the help they need.

From safely addressing COVID-19 to implementing the largest gambling expansion in over 20 years, ADG staff rose to the occasion this fiscal year. Thank you to all for making FY2021 a success. ADG will continue to strive for its vision of world-class gaming regulation for a stronger Arizona.



Agency Overview

Established by the Arizona State Legislature in 1995, ADG is the state agency charged with regulating Tribal gaming, racing, pari-mutuel/simulcast wagering, unarmed combat sports, and the newly legalized event wagering and fantasy sports in the state. ADG also provides and supports prevention, education, and treatment programs for people and families affected by problem gambling through its Division of Problem Gambling and 24-hour confidential helpline, 1-800-NEXT-STEP.

ADG has deployed the Arizona Management System (AMS) to identify process improvement opportunities, develop goals, and solve problems of every size. DG reviewed, monitored, and tracked its progress using the AMS Scorecard and teams measure their specific results on huddle boards. The scorecard is used to track metrics in line with the strategic plan and other operations.

ADG is organized into the Office of Administration and four divisions: Tribal Gaming, Problem Gambling, Racing, and Boxing & Mixed Martial Arts. Each area has a unique set of responsibilities, funding sources/mechanisms, and budget in support of the agency's mission.



BOXING & MIXED MARTIAL ARTS






PROBLEM GAMBLING





RACING





Event Wagering & Fantasy Sports

While not implemented in Fiscal Year 2021, The Department of Gaming was charged with regulating and enforcing event wagering & fantasy sports contests, which was legalized through House Bill 2772 in April of this year. This was no easy feat, and ADG worked diligently with the pubic & stakeholders to complete the necessary rules and regulations to sucessfully set-up this industry efficiently and responsibly.

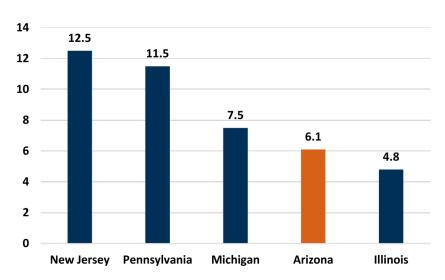
The Steps to Success

There were several factors that allowed ADG to set up the event wagering & fantasy sports industries on an expedited timeline of just 147 days since the signing of the enabling legislation. These include:

- New Staff: ADG hired experts in the event wagering & fantasy sports field to help set up and directly regulate and enforce these new games in the state.
- Exemption from rulemaking requirements: The Arizona State Legislature passed House Bill 2772 with an emergency clause, allowing ADG to execute an accelerated rulemaking process.
- Collaboration & Feedback: Through virtual open public comment sessions and feedback forms, ADG was able to accurately and efficiently garner the input of interested parties.
- Clear Communication: ADG made it a priority maintain an open line of communication with the public & stakeholders, helping ensure that all parties were aware of all important information and deadlines.

Arizonans were ready to responsibly play these new games. During the first weekend of legal event wagering, which coincided with the start of the NFL season, Arizona was the 4th largest state in terms of total transactions.

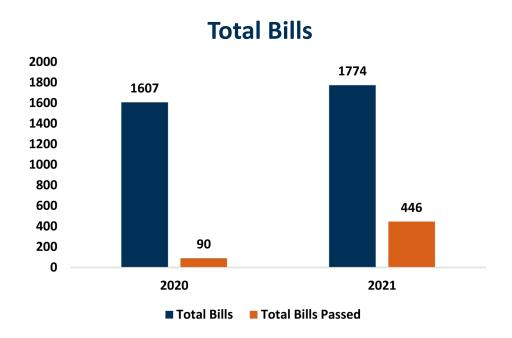
Top 5 States by Total Transaction Volume (In Millions) - NFL Opening Day Weekend

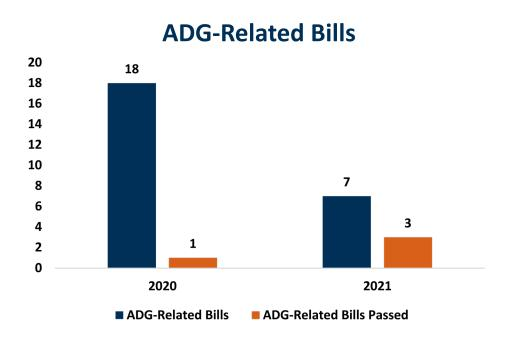


Agency Legislation

Every year, ADG's legislative team represents the Department during the Arizona legislative session. The 2021 Legislative Session, which adjourned on June 30, had a total of 1,774 bills posted. Of these 1,774 bills, 446 passed through both chambers of the Legislature and were signed by the Governor.

Of the 1,774 bills posted, 7 of these bills were related to ADG. Of these 7 bills, 3 were passed and signed into law. Of note was House Bill 2772, which legalized event wagering and fantasy sports contests in the state of Arizona.





Office of Administration

With oversight from the Director, the ADG Office of Administration establishes the objectives and structure of the agency and, through the Deputy and Assistant Directors, leads its day-to-day operations. The Office of Administration oversees General Services, Finance, Legal Affairs, and Communications.



General Services

Strives to serve employees and stakeholders with urgency, fairness, kindness, and continuous improvement. General Services includes include Human Resources, Information Technology, and Reception. Forward-thinking and employee engagement-minded, General Services uses problem solving and new technology to make ADG the best place to work in Arizona. Significant wins achieved in FY2021 include:

nificant Wins

Supported the creation of a new and improved Division of Problem Gambling website.

Implemented virtual all-hands meetings to help keep the Agency connected during telework.

Improved the hiring process by increasing communiation between the resume review and interview panels.

Completed an Employee Blueprint project, which took direct input and recommentations from ADG staff to help improve the employee experience at ADG.



Finance

Is responsible for the financial planning and administration of ADG's monies. Finance is comprised of budget, disbursements, accounts receivable, payroll, procurement, and facilities.



Legal Affairs

Acts as in-house counsel on all legal matters and regularly works with the assigned Attorney General's Office attorney in the areas of administrative law, policy and rule formulation, public records law, and gaming law. Legal Affairs also delivers in-house training to ADG staff regarding Arizona Tribal-State Gaming Compact compliance and public records. In FY2021, Legal Affairs fulfilled approximately 100 public records requests and took final steps to convert all ADG records to electronic format.



Communications

Serves as the bridge between ADG and the Arizona State Legislature, the news media, and community at-large. Communications enhances public awareness and provides useful and timely information to support ADG's goals and foster respect for all. In FY2021, staff provided hundreds of Arizona residents and visitors with answers and resources relating to Tribal gaming, charitable gambling, problem gambling, unarmed combat sports, racing, and pari-mutuel and simulcast wagering.



Gaming in Arizona is governed by the Arizona Tribal-State Gaming Compacts (Compact) between the State and all 22 federally recognized Arizona Tribes. The Compact with each of Tribes is substantially identical, lasts for 10 years, and can be renewed for another decade and an additional three-year term. The Compact is also part of Arizona Law.

Currently, 16 Arizona Tribes operate 24 Class III casinos in the State. Another six Tribes do not have casinos but have slot machine rights that they may lease to other Tribes with casinos (transfer agreements).

Regulated Tribal Casinos & Locations

Tribal Contributions

Audit

Machine Compliance

Inspections & Investigations

Intelligence

State Certifications

Games & Systems

Funding & Budget

Regulated Tribal Casinos & Locations

COMPACTED TRIBES WITH CASINOS



Ak-Chin Indian Community

• Harrah's Ak-Chin Casino



Quechan Indian Tribe

• Paradise Casino



Cocopah Indian Tribe

Cocopah Casino



Salt River Pima-Maricopa Indian Community

- Casino Arizona
- Talking Stick Resort



Colorado River Indian Tribes

• Blue Water Casino



San Carlos Apache Tribe

- Apache Gold Casino
- Apache Sky Casino



Fort McDowell Yavapai Nation

Fort McDowell Gaming Center



Tohono O'odham Nation

 Desert Diamond Casinos (Tuscon, Sahaurita, West Valley)



Fort Mojave Indian Tribe

Spirit Mountain Casino



Tonto Apache Tribe

Mazatzal Casino



Gila River Indian Community

 Wild Horse Pass, Vee Quiva & Lone Butte Casinos



White Mountain Apache Tribe

• Hon Dah Casino



Navajo Nation

• Twin Arrows Casino



Yavapai-Apache Nation

Cliff Castle Casino



Pascua Yaqui Tribe of Arizona

- Casino of the Sun
- Casino Del Sol



Yavapai-Prescott Indian Tribe

- Yavapai Gaming Center
- Bucky's Casino

COMPACTED TRIBES WITHOUT CASINOS



Havasupai Indian Tribe



Hopi Tribe



Hualapai Indian Tribe



Kaibab Band of Paiute Indians

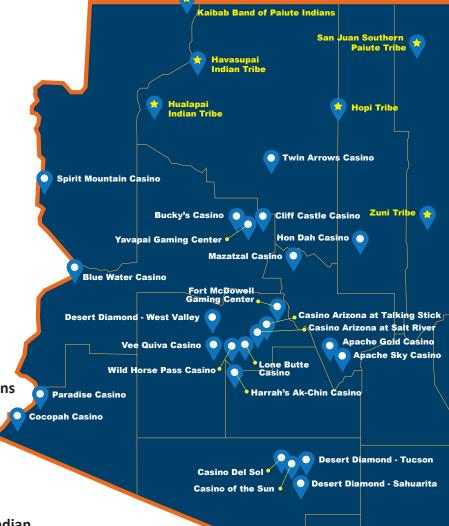


San Juan Southern Paiute Indian Tribe



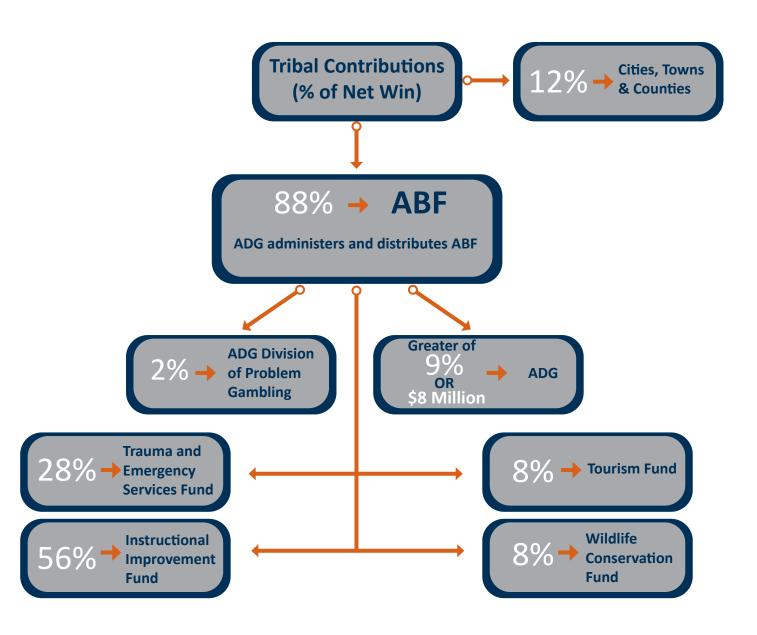


Zuni Tribe



Tribal Contributions

Under the amended Tribal-State Gaming Compacts, Tribes that operate casinos contribute a percentage of their Class III Net Win¹ on a quarterly basis to education, healthcare, and other programs that benefit Arizonans. Administered by ADG, 88 percent of a Tribe's total annual gaming contribution is paid to the Arizona Benefits Fund² (ABF), with the remaining 12 percent distributed by the Tribes directly to cities, towns and counties in Arizona. In addition to funding ADG's administrative, regulatory, and law enforcement activities, 2 percent of the Tribal contributions distributed to ABF are dedicated and used for problem gambling education and treatment programs.



¹ Class III Net Win is the difference between gaming wins and losses before deducting casino operating costs. Contributions are determined on a sliding scale based on the amount of the Tribe's year-to-date Class III Net Win. 2 A.R.S. § 5-601.02(H)(4)

Tribal Gaming

Instructional Improvement Fund

Established by A.R.S. § 15-979 for use by school districts for class-rom size reduction, teacher salary increases, dropout prevention programs, and instructional improvement programs.



Trauma & Emergency Services Fund

Established by A.R.S. § 36-2903.07 for reimbursement to Arizona hospitals for unrecovered trauma center readiness costs and unrecovered emergency services costs.



Arizona Wildlife Conservation Fund

Established by A.R.S. § 17-299 for the conservation, enhancement, and restoration of Arizona's diverse wildlife resources and habitats for present and future generations.

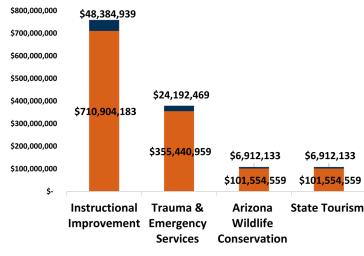


State Tourism Fund

Established by A.R.S. § 41-2306 to solely promote tourism within the State of Arizona.



Tribal Contributions to Key Arizona Benefits Fund Beneficiaries



■ Fiscal Year 2021

■ Cumulative through Fiscal Year 2020

[See Appendix A - Annual Report of Tribal Contributions]

Cumulative Tribal
Contributions to ABF
through
Fiscal Year 2021:
\$ 1,534,660,779

Fiscal Year 2021 Tribal Contributions to ABF: \$97,080,534

Tribal Gaming



Audit

ADG conducts annual on-site financial and procedural reviews of regulated casinos in Arizona to verify compliance with the Compact and its appendices. To ensure fairness of authorized gaming activities, an ADG Compact compliance review team checks hundreds of items ranging from validating gaming revenues and cash handling procedures, to video surveillance, to casino promotions. ADG audits casino books and records, electronic accounting and monitoring systems, and casino minimum internal control standards and procedures.

Tribal Contributions

Compact Compliance
Internal Controls

External Auditor Workpapers

Transfer Agreements

Track and Monitor Compact Violations

Tracking

ADG tracks the flow of money from the casino floor all the way to financial reports, including verifying timely and accurate payment of Tribal contributions to the State.



Machine Compliance

The Machine Compliance technicians are committed to ensuring the integrity of gaming devices and accurate payouts for casino patrons. The Machine Compliance technicians strive to be experts in their field, and regularly provide training, insight, and expertise to Tribal gaming regulators, operators, manufacturers, independent testing labs, and consumers.

Under the amended Compacts, a maximum of 1,450 gaming machines are authorized at each gaming facility in the state. As of June 1, 2021, there were approximately 15,300 machines in operation.

The Work

Prior to a gaming device being placed into service, ADG technicians test and verify device hardware, software, and configuration to support the certification issued by an independent testing lab.

ADG technicians also certify gaming device modifications and verify kiosks and electronic monitoring systems for compliance.



Inspections & Investigations

The Investigations & Inspections (I & I) team monitors Compact compliance and helps ensure issues are addressed in a timely fashion by conducting regular on-site inspections of casino operations and investigating suspected Compact violations and non-compliance issues.

The I & I team reviews Tribal Incident Reports (TIRs) to identify areas of concern while working with Tribal regulators to prevent issues from becoming widespread. With several Arizona Police Officers Standards & Training (AZPOST) certified Special Agents, the I & I team's on-site presence at casinos increases public confidence in the integrity of Arizona gaming, ensures ADG is proactive in its regulatory obligations, and supports positive relations with Tribal gaming regulatory counterparts.

The I & I team also provides ongoing assistance to the Intelligence team by serving search warrants, gathering evidence, conducting investigative interviews, and acting as a liaison between Arizona casinos and law enforcement agencies in conducting criminal investigations.



Intelligence

ADG Intelligence (Intel) Special Agents enforce the State's gambling laws by investigating reports of illegal gambling and ensuring involved individuals are prosecuted. In many cases, illegal gambling establishments attract additional crime and increased calls for service by local police departments. ADG Intel helps reduce crime in our neighborhoods by working in partnership with local law enforcement officers and attorneys to shut down and prosecute illegal gambling operations off-reservation, as well as assists Tribal authorities with investigations, training, and intelligence on suspected criminal activities in their jurisdictions, when requested. ADG Intel also tracks suspicious currency, suspected gambling cheats, and persons excluded from casinos for criminal conduct.



Various Operations

Gambling Inquiries

Opened Illegal Gambling Investigations

Closed Illegal Gambling Investigations

Investigations Ending in Criminal Charges



Miles Driven in FY2021

TIRs Reviewed and Classified

Tribal Site Visits to 24 Casinos

Compliance Issues Resolved



Illegal Gambling Proceeds

Slot Machines

Illegal Gambling ATM's

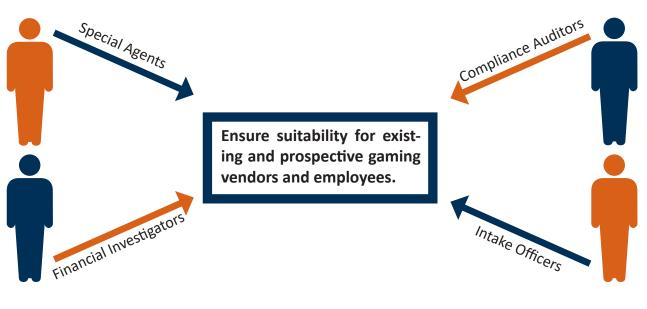
Single-family residence (≈\$245K)

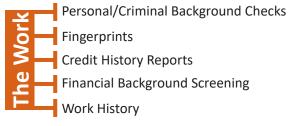
Tribal Gaming

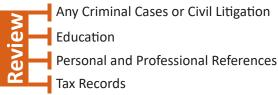


State Certifications

Companies and individuals desiring to do business with or work at Tribal casinos in Arizona must obtain a state certification from ADG. A cash intensive industry that often is associated with crime, casino gaming is one of the most highly regulated industries in the country – involved companies and individuals are carefully scrutinized and held to extremely high standards.







Cross-Jurisdictional Collaboration

ADG State Certification teams also process requests for information from gaming regulators across the nation and provide no-cost training to Tribal counterparts in the areas of background and financial investigations, interviewing techniques, and fingerprinting.

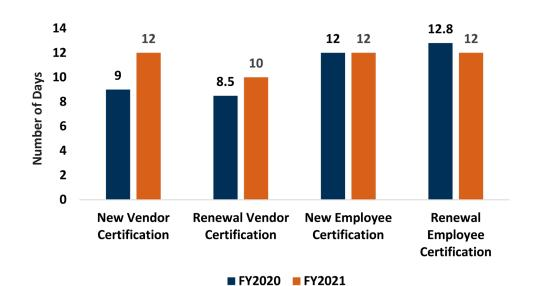






*Any Gaming Employee or Tribal Gaming Office Employee that is not an Enrolled Tribal Member is required to be certified by ADG.

Average State Certification Times:



Timely Certifications

For the thousands of active and prospective Tribal casino employees and vendors, this fiscal year ADG continued to timely issue required state certifications with less regulatory burden and cost.

Tribal Gaming



Games & Systems

To ensure that card games operate with high integrity and that lotteries, promotions, and tournaments are conducted fairly and honestly, the ADG Games & Systems team works diligently with Tribal regulatory counterparts. [See Appendix B – Status of Tribal Gaming]

New Poker & Table Games

Existing Game Revisions

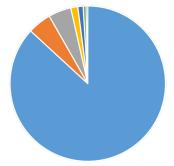
Lotteries

Promotions

Tournaments

Emerging Gaming Technology

Fiscal Year 2021 Approved Tribal Submissions



Promotions/Lotteries	1011
New/Revised Blackjack	57
Jackpot Poker Tournaments	55
Slot Tournaments	17
New/Revised House Banked Poker	13
New/Revised Jackpot Poker	7
Blackjack Tournaments	4



Training

The I & I team coordinates free training sessions to Tribal partners on more than 20 topics taught by subject matter experts from ADG, the gaming industry, and law enforcement. Topics like auditing, security, surveillance, and general casino operations, give participants knowledge and information to perform efficiently and create a safe and friendly work environment. Training participants include Tribal regulators, gaming facility operators, other law enforcement jurisdictions, and the community.

The I & I team also coordinates training sessions in conjunction with the Arizona Tribal Gaming Regulators Alliance (ATGRA), including the annual New Agent Training Academy. Several ADG courses are certified as continuing education training credits for Arizona Law Enforcement Peace Officers, which assists individuals with meeting AZPOST annual training requirements. Based on positive feedback received from Tribes and participants, ADG continues to expand its training offerings and provides more training sessions on more topics each year.



Funding & Budget

Regulation of Tribal Gaming is funded by Arizona's gaming Tribes as set forth in the Compact, which includes a percentage of Class III Net Win and State Certification fees. Tribal Gaming does not receive any tax revenue or general fund monies to support its regulatory responsibilities.

Fiscal Year 2021 Revenue	Regulation	Certification
Total Revenue	\$8,751,464	\$1,790,740
Fiscal Year 2021 Expenditures	Regulation	Certification
Personal Services	4,097,406	1,319,197
Employee-Related Expenditures	1,515,976	543,236
Professional & Outside Services	753,811	41,373
In-State Travel	110,515	400
Out-of-State Travel	1,283	0
Other Operating Expenses	517,819	309,116
Equipment	194,200	0
Transfers	820	0
Total Expenditures	\$7,191,830	\$2,213,322

19 **Problem Gambling** The ADG Division of Problem Gambling (DPG) provides and supports education, prevention, and treatment for people and families affected by problem gambling. To support socially responsible gaming in Arizona, DPG conducts community outreach to increase awareness about problem gambling and offers tools and resources for those in need, including: • Exhibits and contacts at conferences and other events: • Counseling services from contracted, specialized treatment providers and DPG's 24/7 confidential helpline, 1-800-NEXT-STEP; and • A voluntary casino Self-Exclusion program, whereby patrons can choose to exclude themselves from Arizona Class III gaming casinos for a period of one, five, or ten years. Prevention, Education & Outreach **Self-Exclusion** Treatment Funding & Budget

Problem Gambling





Self-Exclusion

FY2021 was a landmark year for DPG:

Arizona Governor Doug Ducey again recognized March as Arizona Problem Gambling Awareness Month.

DPG completed an online training portal, allowing new treatment providers and other interested parties in the state to access problem gambling-specific treatment training.

Despite the COVID-19 pandemic, DPG was able to offer 36 hours of continuing education units to treatment providers in the state through an online format. This resulted in a larger quantity of high-quality training available than in previous years.

DPG Self-Exclusion staff work with gaming facilities on a daily basis to update the patron self-exclusion list.



Treatment

DPG coordinates training of licensed counselors in Arizona, who work under contract to treat individuals with gambling-related issues. In FY2021 DPG provided:

Directly Towards Treatment

1000

Fiscal Year 2020

Treatment and Self-Exclusions

■ # of people treated ■ # of self-exclusions

Fiscal Year 2019

200 100

Fiscal Year 2021

Clinical Provider Trainings

Problem Gambling

Funding & Budget

Per the 2002 General Election Ballot Proposition 202 (Indian Gaming Preservation and Self-Reliance Act), ADG shall use 2 percent of the Tribal contributions made to the Arizona Benefits Fund to fund state and local programs for the prevention and treatment of, and education concerning, problem gambling.

Fiscal Year 2021 Revenue				
Arizona Benefits Fund	1,945,768			
Lottery Contribution	300,000			
Total Revenue	\$2,245,768			
Fiscal Year 2021 Exp	enditures			
Personal Services	224,298			
Employee-Related Expenditures	85,098			
Professional & Outside Services	61,715			
In-State Travel	38			
Out-of-State Travel	0			
Treatment Providers	1,047,245			
Other Operating Expenses	218,522			
Equipment	0			
Transfers	40,140			
Total Expenditures	\$1,677,056			

Racing

The ADG Racing Division is responsible for the regulation and oversight of all live and simulcast horse racing along with all pari-mutuel horse and dog wagering conducted in the State of Arizona. As one of the handful of states that offers a year-round racing circuit, ADG enforces Arizona laws and regulations to protect racing participants and the wagering public and serves the horse and dog racing industries.

ADG works in collaboration with the Arizona Racing Commission, which issues permits and racing licenses, and approves off-track betting site locations and live horse race meet dates.

Staffed with experienced professionals dedicated to the integrity of the sport, the ADG Racing team includes a veterinarian, experienced investigators, a pari-mutuel auditor, and nationally accredited stewards.

Regulatory Overview

Racing Commissioners

Permitting

Licensing

Investigations

Stewards' Rulings

Equine Wellness & Injury Prevention

Pari-Mutuel Handle

State Revenues

Funding & Budget

Staffing

Racing



Regulatory Overview

To enforce laws and regulations and protect racing participants and the wagering public, ADG regulates and supervises all commercial and county live horse race meets, simulcast dog racing, and on- and off-track pari-mutuel wagering. Regulatory activities include: issuing permits and licenses, conducting background investigations, conducting licensing hearings and associated investigations, performing equine pre- and post-race testing, inspecting off-track betting sites, and collecting tax revenues.



Turf Paradise (021/2021 - 05/2021)*

Rillito Park (Did not run in FY2021 due to COVID-19)

Arizona Downs (06/2021 - 9/2021)**

Simulcast Dog Race Meets

American Greyhound Racing (07/2020- 06/2021)

Tucson Greyhound Park (07/2020 - 06/2021)

*Turf Paradise held a shortened meet due to COVID-19

**Arizona Downs racing meet operates through FY2021

Off-Track Betting

At any given time, approximately 50 Off-Track Betting (OTB) sites operate statewide. Typically located in bars and restaurants, OTBs offer patrons an opportunity to wager on racing simulcasts. Additionally, three advanced deposit wagering permittees (see page 31) were authorized to provide horse racing wagers via telephone and online***.



Racing Commissioners



Rory Goreé, Chairman of the Racing Commisson, has been heavily involved in the Greyhound racing industry, focusing on greyhound adoption. He has spoken at greyhound adoption events and university, veterinarian, and racing symposiums across the country.



Chuck Coolidge, Vice President for Corporate Affairs for VieMed Healthcare, has 16 years of corporate and political experience. Chuck also currently serves as the Vice President of the Phoenix Art Museum's Mens Art Council Board & Copperstate Overland Chairman.



Graduating from Arizona State University - Sandra Day O'Connor College of Law, Tracy Olson is an associate at the law offices of Snell & Wilmer, where she focuses her practice in special litigation and compliance. Prior to her current position, she served as a Judicial Law Clerk for the Hon. Clint Bolick from 2017 to 2018.




Permitting

The Arizona Racing Commission awards permits for commercial and county fair horse racing, dog racing simulcast, and advanced deposit wagering. A.R.S. § 5-107 allows for permits to be issued for horse or harness racing and dog racing for no more than three-year terms. Once the initial permit is approved, an entity must renew its permit before it expires in order to continue operations.

Racing Permits	Issued	Renewed	Pending
Fiscal Year 2020	1	1	3
Fiscal Year 2021	4	0	0

chart to the right.

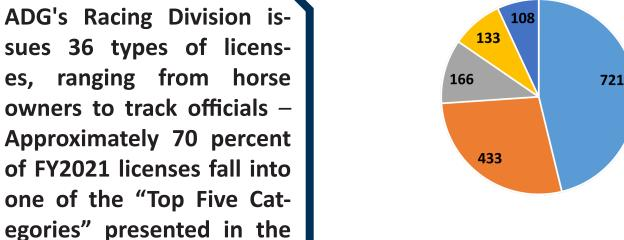


Licensing

ADG processes and investigates all license applications in a timely manner while ensuring only eligible applicants receive licenses in accordance with A.R.S. § 5-108.

Racing Licenses	Issued	Denied	Total Revenue
Fiscal Year 2020	1,769	16	\$133,275
Fiscal Year 2021	2,353	11	\$294,200

Top Five Racing License Categories



Horse Owner Trainer/Owner Groom Mutuel Tellers Exercise Rider

^{***}Online horse racing wagers began on September 9, 2021.

Racing



Investigations

ADG investigates possible violations of racing laws and rules and conducts a background investigation for each license applicant who submits fingerprints, as required by A.R.S. § 5-108. FY2021 figures reflect the total number of investigations conducted for incident and background investigations, which include processing of fingerprints and any resulting false applications.



Stewards' Rulings

Arizona Administrative Code R19-2-121(E) requires the State to appoint two stewards and the permittee to appoint an additional steward. Known as the "Board of Stewards," these three are charged with regulating the conduct of officials and other licensees participating in a race meet.



4	64	Incident Investigations

Stewards' Rulings	Issued	Total Revenue
Fiscal Year 2020	169	\$56,200
Fiscal Year 2021	65	\$21,008

Monies generated from penalties to licensees and permittees for various rule infractions are transferred to the General Fund.



Equine Wellness & Injury Prevention

The safety of human and equine athletes is a top priority for ADG. In response to a sharp increase in equine fatalities over the last three years, ADG initiated an ongoing collaborative effort with Arizona's horse racing permittees and industry stakeholders to proactively address this issue. This collaboration is above and beyond the required equine pre- and post-race testing.

An Equine Wellness Committee consisting of ADG personnel, the general managers of Arizona's race tracks, and members of the Arizona Horsemen's Benevolent & Protective Association met several times in FY2021 to monitor and strategize the collaborative efforts to combat the growing trend of catastrophic injuries at Arizona racetracks. In addition, the Committee met monthly to review the latest injury prevention strategies. Moving forward, this Committee has developed the following recommended protocols:

Recommendations

Be proactive in identifying horses at risk of injury following entries;

Improve pre-race exam process through oversight by Division personnel;

Perform drug testing on all gate-scratched and vanned-off horses;

Regulate the use of corticosteroids and mandatory reporting of all intra-articular joint injections; and

Change Veterinarian's List procedures to include zero tolerance for any analgesic substances in horses needed to work off a Vet list.



913 Urine Tests 17% > FY2020

ADG and industry participants are committed to further lowering this number as new strategies and injury prevention methodologies are implemented.

\$

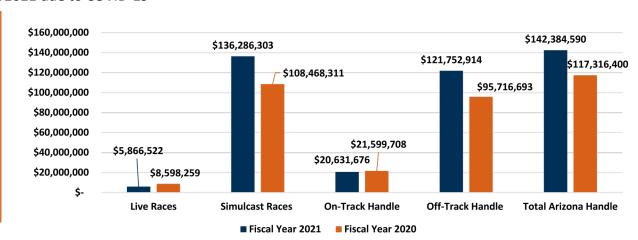
Pari-Mutuel Handle

[View pari-mutuel source data at Appendix C of this report.]

Arizona Pari-Mutuel Handle	Advanced Deposit (Wagering	Commercial (Horse	Commercial Dog	County Fair*	Fiscal Year 2021	Fiscal Year 2020
Handle By Source						
Live Races	821,272	5,045,250	-	-	5,866,522	8,598,259
Simulcast Races	30,883,070	89,817,934	15,585,299	-	136,286,303	108,468,311
Teletracking	-	231,765	-	-	231,765	249,831
Total Pari-Mutuel Handle	\$31,704,342	\$95,094,950	\$15,585,299	-	\$142,384,590	\$117,316,400
	\$31,704,342	\$95,094,950	\$15,585,299	-	\$142,384,590	\$117,316,400
Total Pari-Mutuel Handle Handle By Location	\$31,704,342	\$95,094,950	\$15,585,299	-	\$142,384,590	\$117,316,400
	\$31,704,342	\$ 95,094,950 15,247,989	\$15,585,299 5,383,687		\$142,384,590 20,631,676	
Handle By Location	\$31,704,342 - 31,704,342	15,247,989		-		21,599,708

^{*}Did not run in FY2021 due to COVID-19





Racing

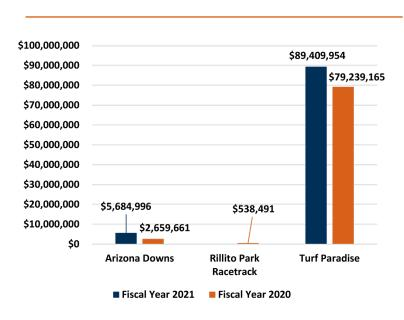
Commercial Horse Tracks

Arizona Pari-Mutuel Handle	Arizona Downs	Rillito Park Racetrack*	Turf Paradise	Fiscal Year 2021	Fiscal Year 2020
Handle By Source					
Live Races	285,498	-	4,759,752	5,045,250	7,699,950
Simulcast Races	5,287,141	-	84,530,793	89,817,934	74,487,536
Teletracking	112,357	-	119,409	231,765	249,831
Total Pari-Mutuel Handle	\$5,684,996	-	\$89,409,954	\$95,094,950	\$82,437,317
Handle By Location					
On-Track	1,964,015	-	13,283,974	15,247,989	17,185,869
Off-Track	3,720,981	-	76,125,980	79,846,961	65,251,448
Total Pari-Mutuel Handle	\$5,684,996	-	\$89,409,954	\$95,094,950	\$82,437,317

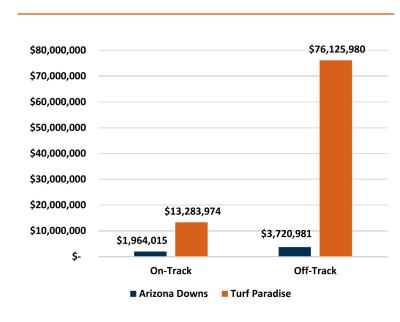
^{*}Did not run in FY2021 due to COVID-19

Commercial Horse Tracks: Handle Comparison

Fiscal Year 2020-2021



On-Track/Off-Track

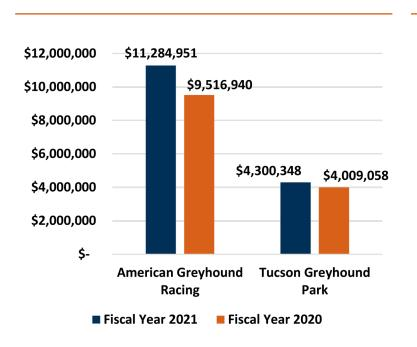


Commercial Greyhound

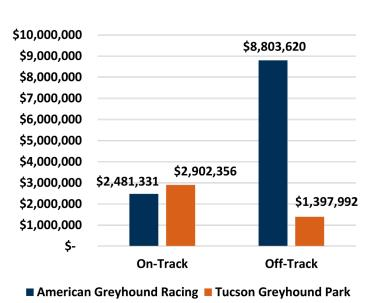
Arizona Pari-Mutuel Handle	American Greyhound Racing	Tucson Greyhound Park	Fiscal Year 2021	Fiscal Year 2020
Handle By Source				
Simulcast Races	11,284,951	4,300,348	15,585,299	13,525,998
Total Pari-Mutuel Handle	\$11,284,951	\$4,300,348	\$15,585,299	\$13,525,998
Handle By Location				
On-Track	2,481,331	2,902,356	5,383,687	3,721,715
Off-Track	8,803,620	1,397,992	10,201,612	9,804,282
Total Pari-Mutuel Handle	\$11,284,951	\$4,300,348	\$15,585,299	\$13,525,998

Commercial Greyhound: Handle Comparison

Fiscal Year 2020-2021







Racing

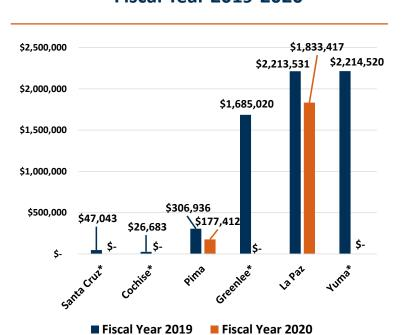
County Fair Races

In Fiscal Year 2021, none of of the county fairs in Arizona hosted a racing meet due to COVID-19. The numbers reflected in this section are from Fiscal Years 2019-2020. Looking forward, ADG will work diligently with county fairs throughout the state to safely resume live racing.

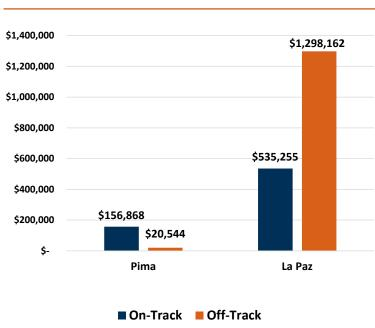


County Fair Races: Handle Comparison

Fiscal Year 2019-2020



On-Track/Off-Track



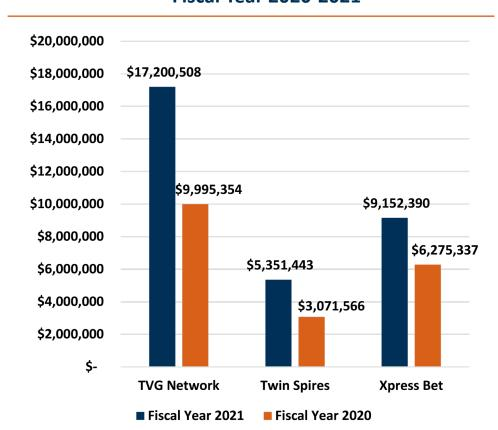
*Santa Cruz, Cochise, Greenlee and Yuma did not run in FY2020 due to the COVID-19 pandemic.

Advanced Deposit Wagering Providers

Arizona Pari-Mutuel Handle Handle By Source	TVG Network	Twin Spires	Xpressbet	Fiscal Year 2021	Fiscal Year 2020
Live Races	460,964	115,022	245,286	821,272	359,164
Total Pari-Mutuel Handle	16,739,545 \$17,200,508	5,236,421 \$5,351,443	\$9,152,390	30,883,070 \$31,704,342	18,983,093 \$19,342,257

Advanced Deposit Wagering: Handle Comparison

Fiscal Year 2020-2021



Advanced Deposit Wagering (ADW) is a system of betting where bettors are required to deposit monies into an account prior to placing a wager.

Racing



The primary funding source for the ADG Racing Division is the Racing Regulatory Fund. Revenues into this fund include the Regulatory Wagering Assessment (RWA), licensing fees, pari-mutuel taxes, and racing assessments.

Hardship Tax Credit

Laws 2016, Chapter 247 eliminated the hardship tax credit, which is used to offset the amount of pari-mutuel tax owed by horse racing tracks. To offset the pari-mutuel tax in future years, horse tracks may use credits awarded prior to Chapter 247.

Commercial Horse Track	Allowable Hardship Tax Credit (as of 6/30/2021)	Fiscal Year 2021 Hardship Used or Transferred	Balance of Hardship Tax Credit (as of 6/30/20)
Turf Paradise	\$14,564		- \$14,564
Rillito Racetrack	\$262,776		- \$262,776

Capital Improvement Funds

In FY2021, no capital improvement funds were used pursuant to A.R.S. § 5-111.02 that would otherwise be State revenues. A.R.S. § 5-111.02 allows a permittee to retain a percentage typically paid to the State as a means of encouraging improvements of racing facilities for the benefit of the public, breeders, and horse owners, and to increase revenue to the State from the increase in pari-mutuel wagering resulting from capital improvements.

State Revenues	ADW	Commercial Horse	Commercial Dog	County Fair*	Fiscal Year 2021	Fiscal Year 2020
Total Handle for RWA	\$31,704,342	\$241,110,234	\$15,585,299	-	\$288,399,874	\$291,744,438*
RWA	\$158,522	\$1,205,551	\$77,926	-	\$1,442,000	\$1,455,916
Total Handle for State Taxes	\$821,272	\$5,277,016	-	-	\$6,098,287	\$12,132,348*

^{*}County Fairs did not run in FY2021 due to COVID-19.

Racing

Funding & Budget

FY2021 appropriation:

- \$2,318,300 operating budget;
- \$250,000 earmarked for Breeder's Awards; and
- \$2,509,500 pass through to the County Fairs Livestock and Agriculture Promotion Fund, administered by the Governor's Office.

The following table presents projected expenditures for FY2022, and actual expenditures for the three preceding fiscal years.

niscar years.	Ac	Actual Expenditures						
Operating Budget	Fiscal Year 2019	Fiscal Year 2020	Fiscal Year 2021	Expend. Plan Fiscal Year 2022				
Personal Services	859,635	893,232	799,242	1,041,500				
Employee-Related Expenses	304,047	327,236	284,364	440,000				
Professional & Outside Services	256,813	253,737	198,903	265,000				
Travel - In-State	24,352	38,908	18,830	34,000				
Travel - Out-of-State	11,398	6,528	0	6,000				
Other Operating Expenditures	83,270	69,249	871,021	1,715,400				
Equipment	489	2,903	556	15,000				
Transfer Out	337,500	250,000	1,762	0				
Operating Budget Subtotal	\$1,877,502	\$1,841,793	\$2,174,678	\$3,516,900				
Special Line Items	Fiscal Year 2019	Fiscal Year 2020	Fiscal Year 2021	Expend. Plan Fiscal Year 2022				
Arizona Breeder's Award	250,000	250,000	250,000	250,000				
County Fairs Livestock and Agriculture Promotion	1,779,500	2,509,500	2,509,500	5,759,500				
Racing Purse Enhancement	-	-	-	5,000,000				
Racetrack Purse, Maintenance and Operations Funding	-	-	-	5,000,000				
Special Line Item Subtotal	\$2,029,500	\$2,759,500	\$2,759,500	16,009,500				
Agency Total	\$3,907,002	\$4,601,293	\$4,934,178	\$19,526,400				
Fund Sources	Fiscal Year 2019	Fiscal Year 2020	Fiscal Year 2021	Expend. Plan Fiscal Year 2022				
General Fund	1,779,500	2,509,500	2,509,500	15,759,500				
Racing Regulation Fund	2,127,502	1,841,793	1,632,048	2,322,100				
Breeders Award Fund	250,000	250,000	792,630	1,444,800				
Agency Total	\$3,907,002	\$4,601,293	\$4,934,178	\$19,526,400				

Funding & Budget

Employee Statistics	Fiscal Year 2019	Fiscal Year 2020	Fiscal Year 2021	Expend. Plan Fiscal Year 2022
Full-Time Equivalent (FTE) - Avg.	10	10	9	12
Part-Time - Avg.	-	-	-	-
Temporary/Seasonal - Avg.	-		-	-
Contracted	9	7	7	4

Special Line Items

The Arizona Breeder's Award is funded through special line item allocations and a 5 percent source market fee paid by Advanced Deposit Wagering permittees. ADG distributes these monies on a quarterly basis to breeders whose Arizona-bred horses place first in Arizona races.

The County Fairs Livestock and Agricultural Promotion special line item is fully distributed by ADG to the Arizona Department of Agriculture.

Staffing

A.R.S. § 5-106 requires ADG to appoint:

- 1. A supervisor of Mutuels;
- 2. A.R.S. § 5-106 also requires the Division of Racing to employ two (2) persons qualified as stewards for all races, and three (3) persons qualified as stewards for races conducted by a county fair racing association;
- 3. Security Personnel (establish a Security Section); and
- 4. As many other employees as may be necessary for the enforcement of Arizona laws and rules relating to racing.



ADG Boxing & Mixed Martial Arts (Boxing & MMA) regulates and supervises unarmed combat sporting events conducted in the State of Arizona to ensure the health and safety of participants and maintain public confidence. In addition to enforcing applicable laws and rules, ADG works with the Arizona Boxing & MMA Commission to license fighters, promoters, and event officials and supports open public meetings of the Commission.

Focus & Wins

Results

Funding & Budget

Boxing & Mixed Martial Arts

Focus & Wins

To support improved fighter safety, effective and efficient regulation, and foster and grow unarmed combat sports in Arizona, ADG focused on updating and revising policies, processes, and forms to support new rules promulgated during FY2018.


In FY2020, ADG Boxing & MMA created an <u>instagram</u> <u>account</u> to help better connect with fighters, fans, and other industry participants.

In FY2021, ADG Boxing & MMA developed COVID-19 safety protocols to allow promoters and fighters to resume events in the state in a safe and responsible manner.



Funding & Budget

Funded by the Racing Regulation Fund, ADG Boxing & MMA contributes monies generated from event fees, tax levies, intergovernmental agreements, and associated licensing fees. Additionally, Laws 2018, Chapter 318 established the Unarmed Combat Subaccount within the Racing Regulation Fund. This subaccount helps fund Boxing & MMA and requires monies received from all sources, excluding license fees, to be deposited into the Subaccount.





Gaming Racing Boxing & MMA Problem Gambling



Governor Douglas A. Ducey

Director Ted Vog

September 17, 2021

The Honorable Douglas A. Ducey Governor of Arizona 1700 W. Washington, 9th Floor Phoenix, AZ 85007

The Honorable Karen Fann President of the Senate 1700 West Washington Phoenix, AZ 85007

The Honorable Russell Bowers Speaker of the House of Representatives 1700 West Washington Phoenix, AZ 85007

Dear Governor Ducey, President Fann, and Speaker Bowers:

In accordance with A.R.S. § 5-601.02(H)(1), which requires an annual report that includes "a statement of aggregate gross gaming revenue for all Indian tribes, aggregate revenues deposited in the Arizona Benefits Fund, including interest thereon, expenditures made from the Arizona Benefits Fund, and aggregate amounts contributed by all Indian tribes to cities, towns, and counties," the Arizona Department of Gaming ("ADG") is pleased to submit the following report on tribal contributions for Fiscal Year 2021.

Background

With the passage of Proposition 202, in November 2002, and the subsequent new Tribal-State Gaming Compacts, the gaming tribes in Arizona are to make tribal contributions to the State on a quarterly basis. On April 15, 2021, Governor Doug Ducey and Arizona Tribes signed the amended Tribal-State Gaming Compacts, modernizing gaming in the state by legalizing a new set of Class III casino games at Arizona tribal gaming facilities. Please note, contributions in this report have not been impacted by the amended Tribal-State Gaming Compacts and reflects contributions pursuant to the previous Tribal-State Gaming Compacts. Those contributions are based on each tribe's Class III Net Win¹. Eighty-eight percent (88%) of a Tribe's total annual contribution is paid to the Arizona Benefits Fund, which is administered by ADG. Pursuant to A.R.S. § 5-601.02(H)(3), monies in the Arizona Benefits Fund, including all investment earnings, are to be allocated as follows:

¹ According to A.R.S. § 5-601.02(I)(6)(b)(ii)(qq), the term "Class III Net Win" means "gross gaming revenue, which is the difference between gaming wins and losses, before deducting costs and expenses."

The Honorable Douglas A. Ducey, Governor The Honorable Karen Fann The Honorable Russell Bowers September 17, 2021 Page **2** of **3**

- 1. Eight million or nine percent (9%), whichever is greater, shall be used by ADG for reimbursement of administrative and regulatory expenses.
- 2. Two percent (2%) of the contributions made to the Arizona Benefits Fund are to be used by ADG to fund state and local programs, for the prevention and treatment of, and education concerning, problem gambling.

In accordance with the same statute, all other monies in the Arizona Benefits Fund, including all investment earnings that are not allocated to ADG as set forth above, are to be allocated in this manner:

- Fifty-six percent (56%) to be deposited in the Instructional Improvement Fund established by A.R.S. §15-979;
- Twenty-eight percent (28%) to be deposited in the Trauma and Emergency Services Fund established by A.R.S. § 36-2903.07;
- Eight percent (8%) to be deposited in the Arizona Wildlife Conservation Fund established by A.R.S. § 17-299; and
- Eight percent (8%) to be deposited in the Tourism Fund Account established by A.R.S. § 41-2306.

ADG promptly transfers these allocated monies to each of the foregoing funds on a quarterly basis.

In addition to the monies contributed into the Arizona Benefits Fund, the Indian tribes contribute twelve percent (12%) of their total annual contributions to cities, towns, and counties, pursuant to A.R.S. § 5-601.02(H)(4).

Report

The Arizona Department of Gaming reports the following for the period from July 1, 2020, to June 30, 2021:

- Aggregate Gross Gaming Revenue² \$1,917,852,641
- Aggregate Revenues (Tribal contributions) deposited in the Arizona Benefits Fund, including interest thereon - \$97,098,788

² Impacts to revenues due to casino closures as a result of Tribes voluntarily closing casinos to comply with Governor Ducey's "Stay Home, Stay Healthy, Stay Connected" Order effected this year's annual report. The casino closures and their estimated reduction (Gross Gaming Revenues - \$305,000,000 and Tribal Contributions - \$14,600,000) are reflected on this year's annual report (July 1, 2020, to June 30, 2021).

The Honorable Douglas A. Ducey, Governor The Honorable Karen Fann The Honorable Russell Bowers September 17, 2021 Page **3** of **3**

Expenditures from the Arizona Benefits Fund are as follows:

Problem Gambling	\$ 1,941,977
Arizona Department of Gaming	\$ 8,738,891
Instructional Improvement Fund	\$48,394,036
Trauma and Emergency Services	\$24,197,018
Arizona Wildlife Conservation Fund	\$ 6,913,433
Tourism Fund Account	\$ 6,913,43 <u>3</u>
Total	\$97,098,788

The aggregate amounts contributed by all Indian tribes to cities, towns, and counties are \$13,291,219.

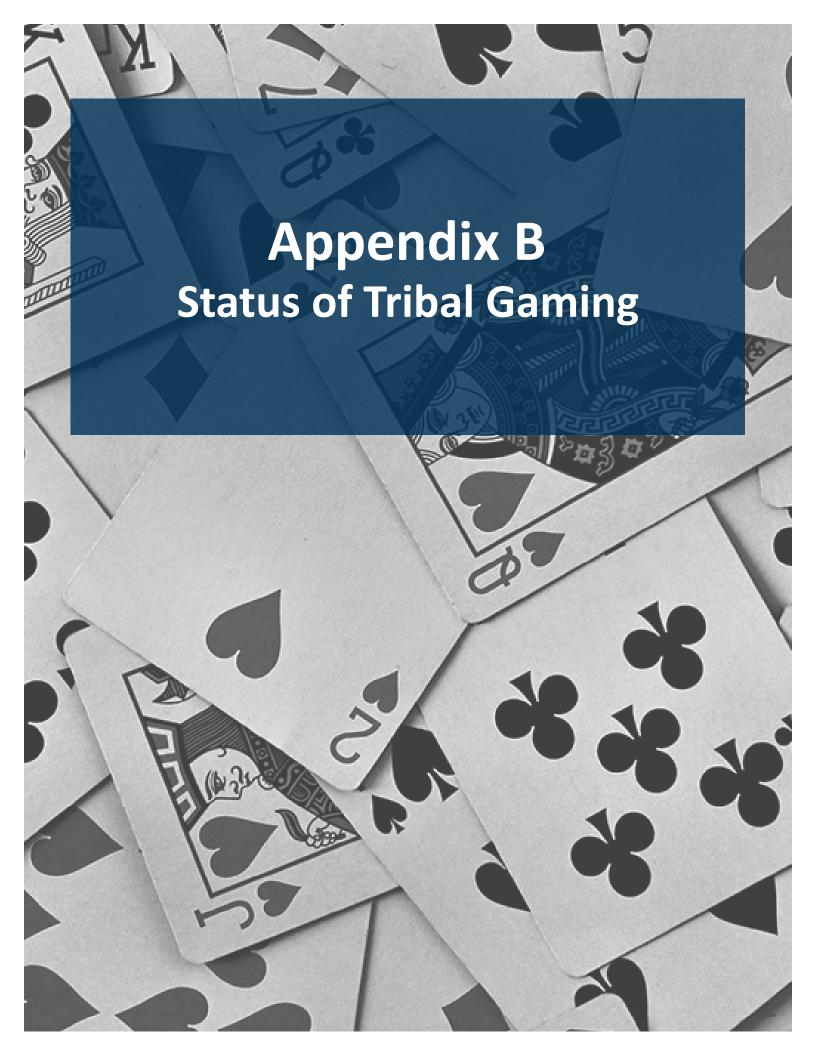
Please let me know if you have any questions concerning this report.

Sincerely,

Ted Vogt Director

cc: Katie Hobbs, Secretary of State

Holly Henley, State Librarian and Director of Library, Archives and Public Records





ARIZONA DEPARTMENT OF GAMING STATUS OF TRIBAL GAMING IN ARIZONA AS OF 6/30/21

Ted Vogt, Director

Tribe	Location	Current # Sites	Casino Name	Effective Date of Current Compact	Date First Opened	Class III Gaming Devices	Class II Gaming Devices	Blackjack Tables	House Banked Poker Tables	Poker Tables	Live Keno	Bingo
Ak-Chin Indian Community *	Maricopa	1	Harrah's Ak-Chin Casino	2/5/03	Dec-94	857		11	7	0	Yes	Yes
Cocopah Indian Tribe	Somerton	1	Cocopah Casino	2/5/03	Nov-92	368	109	4	0	0	No	Yes
Colorado River Indian Tribes	Parker	1	Blue Water Casino	7/3/03	Mar-95	450		8	1	0	No	No
Ft. McDowell Yavapai Nation *	Fountain Hills	1	Ft. McDowell Casino	2/5/03	Jan-93	852		16	6	5	No	Yes
Fort Mojave Indian Tribe	Needles, CA	1	Spirit Mountain Casino	2/5/03	Apr-95	125		0	0	0	No	No
Gila River Indian Community	Sacaton	3	Gila River - Lone Butte	2/5/03	Jan-02	1,080		21	5	30	No	No
			Gila River - Vee Quiva		Dec-97	1,230		22	2	0	No	No
			Gila River - Wild Horse Pass		Nov-97	1,075		25	5	10	No	No
Navajo Nation	Window Rock	1	Twin Arrows Casino	2/5/03	May-13	0		0	0	0	No	No
Pascua Yaqui Tribe of Arizona *	Tucson	2	Casino del Sol	2/5/03	Oct-01	1,010		14	6	12	No	Yes
			Casino of the Sun		Mar-94	271	6	3	0	0	No	No
Pascua Yaqui - Class II Only **			Del Sol Marketplace		Jan-16	0	8					
Quechan Indian Tribe	Yuma	1	Paradise Casino	2/5/03	Aug-96	393		0	0	0	No	Yes
Salt River-Pima Indian Community	Scottsdale	2	Casino Arizona	2/5/03	Aug-98	936		32	7	0	Yes	Yes
			Talking Stick Resort and Casino		Mar-99	895		51	7	47	Yes	No
San Carlos Apache Tribe	San Carlos	2	Apache Gold Casino	2/5/03	May-94	474		0	0	0	No	No
			Apache Sky Casino		Apr-17	284		0	0	0	No	No
Tohono O'odham Nation *	Sells	3	Desert Diamond - Tucson	2/5/03	Oct-93	1,136		21	5	0	No	No
			Desert Diamond - Sahuarita		Jul-01	591		6	2	0	No	No
			Desert Diamond - West Valley		Feb-20	1,080		39	9	36	No	No
Tohono O'odham - Class II Only **			Desert Diamond - Why		Feb-99	0	40	0	0	0	No	No
Tonto Apache Tribe	Payson	1	Mazatzal Casino	2/5/03	Sep-93	368		5	1	0	No	No
White Mountain Apache Tribe	Whiteriver	1	Hon-Dah Casino	2/5/03	Dec-93	505		3	0	2	No	No
Yavapai-Apache Nation	Camp Verde	1	Cliff Castle Casino	2/5/03	May-95	625		6	2	0	No	No
Yavapai-Prescott Indian Tribe	Prescott	2	Bucky's Casino - Prescott Resort	8/21/03	Nov-92	258		7	2	0	No	No
			Yavapai Gaming Center	7	Nov-92	227		0	0	0	No	No
	TOTALS:	24				15,090	163	294	67	142		

^{*}Denotes urban Tribes, which are allowed a maximum of 119 combined table games. Rural Tribes are allowed a maximum of 90.

Compacted Non-gaming Tribes

Tribe	Location	Effective Date of Current Compact	Casino Opening and Closing Dates	Current Gaming Device Allocation
Havasupai Indian Tribe	Supai	February 5, 2003		613
Hopi Tribe	Kykotsmovi	May 8, 2018		900
Hualapai Indian Tribe	Peach Springs	February 5, 2003	2/95 - 9/95	613
Kaibab-Paiute Tribe	Fredonia	February 5, 2003	8/94 - 9/96	613
San Juan Southern Paiute	Tuba City	August 26, 2003		613
Zuni Tribe	Zuni, NM	July 3, 2003		613

^{**}Class II Facility only - not regulated by the Arizona Department of Gaming or Tribal-State Compacts.



ADVANCED DEPOSIT WAGERING, COMMERICAL RACING, and COUNTY FAIR RACING FYE 06/30/2021

	ADW	C	ommmercial Horse	c	Commerical Dog ¹	County Fair		FY 2021		FY 2020
Race Days / Performances										
Live Race Days / Performances	269		89		0	0		358		458
Dark Day - Simulcast Only	824		627		645	0		2,096		1,792
COVID-19 Guideline Restrictions	0		4		0	0		4		286
Total Race Days	1,093		720		645	0		2,458		2,536
Number of Races										
Live AZ Races	2,461		814		0	0		3,275		3,831
Simulcast Races	344,212		92,810		56,033	0		493,055		482,380
Total Number of Races	346,673		93,624		56,033	0		496,330		486,211
Attandana										
Attendance	0		62.740		27.002	0		100 620		254 400
On Track	0		62,718		37,902	0		100,620		251,488
Off Track	0		434,309		67,346	0		501,655		414,825
Total Attendance	0		497,027		105,248	0		602,275		666,313
Pari-Mutuel Handle										
Handle Breakdown by Source										
Live Handle - <u>Taxable</u>	\$ 821,272	\$	5,045,250	\$	-	\$ -	\$	5,866,522	\$	8,598,259
Simulcast Handle - Non-Taxable	\$ 30,883,070	\$	89,817,934	\$	15,585,299	\$ -	\$	136,286,303	\$	108,468,311
Teletracking Handle - <u>Taxable</u>	\$ -	\$	231,765	\$	-	\$ -	\$	231,765	\$	249,831
Total Arizona Pari-Mutuel Handle	\$ 31,704,342	\$	95,094,950	\$	15,585,299	\$ -	\$	142,384,590	\$	117,316,401
Handle Breakdown by Location										
On Track Handle	¢ .	\$	15,247,989	\$	5,383,687	\$ -	\$	20,631,676	\$	21,599,707
Off Track Handle	\$ 31,704,342		79,846,961			\$ -	_	121,752,914	ب \$	95,716,693
Total Arizona Pari-Mutuel Handle		۶ \$	95,094,950		15,585,299	\$ -		142,384,590		117,316,400
Total Alizona Fall-Wutuel Handle	7 31,704,342	٠,	33,034,330	7	13,363,233	-	7	142,304,330	٧	117,310,400
Average Handle Per Race Day	\$ 86,970	\$	132,076	\$	51,756	\$ -	\$	57,927.01	\$	46,260
Commingled (Export out of AZ)	\$ -	\$	146,836,556	\$	-	\$ -	\$	146,836,556	\$	130,381,906
Adjusted Handle for RWA										
Less: Paid by ADWs and Other Tracks	\$ -	\$	(940,680)	\$	-	\$ -	\$	(940,680)	Ś	(457,398)
, Add: Live Handle - Other Tracks	; \$ -	\$	119,409	\$	-	\$ -	\$		\$	35,281
Add: Simulcast Handle - Other Tracks	; \$ -	Ś	-	\$	_	\$ -	\$	-	\$	79,763
Exceptions	\$ -	\$	_	Ś	_	\$ -	\$	-	\$	(68,600)
Total Adjusted Handle for the RWA	\$ -	\$	(821,272)	\$	-	\$ -	\$	(821,272)		(410,954)
·	·					<u> </u>		` · ·		<u>, , , , , , , , , , , , , , , , , , , </u>
Adjusted Handle for State Tax										
Less: Live Off-Track - Other Tracks	\$ -	\$	_	\$	-	\$ -	\$	_	\$	(79,763)
Exceptions	\$ -	\$	_	Ś	_	\$ -	\$	-	\$	(3,200)
Total Adjusted Handle for State Tax	\$ -	\$	-	\$	-	\$ -	\$	-	\$	(82,963)
•	<u> </u>									
Total Handle for RWA	\$ 31,704.342	\$	241,110,234	\$	15,585,299	\$ -	\$	288,399,874	\$	247,275,662
Total Handle for State Tax			5,277,016		-	\$ -	\$	6,098,287	\$	8,765,126
	, ,,,,,,	,	0,=::,==	т		*	•	5,555,255	•	-,:,==-
State Revenues										
Regulatory Wagering Assessment (RWA)	\$ 158,522	\$	1,205,551	\$	77,926	\$ -	\$	1,442,000	\$	1,236,377
Gross 2% Live Pari-Mutuel State Tax	\$ 16,425	\$	105,544	\$	-	\$ -	\$	121,969	\$	175,303
Revenue Withheld - Charity Days	\$ -	\$	1,323	\$	-	\$ -	\$		\$	4,421
Revenue Withheld - County Fair	\$ -	\$	-	\$	-	; ; -	\$		\$	10,783
Hardship Tax Credit ^{2,3}	\$ -	ς ,	_	ς	_	\$ -	\$		\$	10,210
Net 2% Live Pari-Mutuel State Tax	\$ 16,425	\$	104,221	\$		\$ -	\$	120,646	ب \$	149,888
Returned to Wagering Public	\$ 24,199,800		71,254,832		11 851 357	•	Ė	107,305,989	\$	
neturned to wagering Public	\$ 44,133,800	Ş	11,404,854	þ	11,031,35/	.	Þ	107,305,989	Ş	01,331,331

ADVANCED DEPOSIT WAGERING, COMMERICAL RACING, and COUNTY FAIR RACING FYE 06/30/2021

Settlement to/from Host	\$ 1,150,354	\$ 4,197,709	\$ 352,678	\$ -	\$ 5,700,741	\$ 5,201,046
Track Mutuel Revenue						
Track/ADW Commission	\$ 6,223,259	\$ 19,279,535	\$ 3,358,053	\$ -	\$ 28,860,847	\$ 24,214,426
Breakage	\$ 114,503	\$ 285,506	\$ 23,211	\$ -	\$ 423,220	\$ 337,221
Capital Improvement Rebate	\$ -	\$ -	\$ -	\$ -	\$ -	\$ -
Capital Improvement AGP Non-Taxable	\$ -	\$ -	\$ -	\$ -	\$ -	\$ -
Total Track/ADW Revenue	\$ 6,337,762	\$ 19,565,041	\$ 3,381,264	\$ -	\$ 29,284,067	\$ 24,551,647
Purses ¹	\$ -	\$ 9,830,923	\$ -	\$ -	\$ 9,830,923	\$ 8,054,642

¹ A.R.S. Title 5, 5-110 (H) - Notwithstanding any other law, live dog racing shall not be conducted in this state after December 31, 2016.

² As of May 13, 2016, "Laws 2016, Chapter 247 eliminates the hardship tax credit which is used to offset the amount of pari-mutuel tax owed by greyhound and horse racing tracks. Credits awarded prior to Chapter 247 may still be used by horse racing tracks to offset pari-mutuel tax in future years. Greyhound tracks will be unable to use previously accrued credits due to the elimination of live dog racing by Laws 2016, Chapter 246." - FY 2017 Appropriations Report - Department of Gaming

³ Hardship Credit under ADW is Hardship credit taken on Rillito Live Handle. This amount was received by the Department from the ADWs and paid to Rillito Park

COMMERCIAL HORSE TRACKS FYE 06/30/2021

		Arizona Downs	Rillito Par	k	T	urf Paradise		FY 2021		FY 2020
Race Days / Performances ¹										
Live Race Days / Performances		10		0		79		89		121
Dark Day - Simulcast Only		351		0		276		627		448
COVID-19 Guideline Restrictions		0		0		4		4		144
Total Race Days		361		0		359		720		713
Number of Races										_
Live AZ Races	•	89		0		725		814		924
Simulcast Races		58,717		0		34,093		92,810		84,547
Total Number of Races		58,806		0		34,818		93,624		85,471
Attandones										
Attendance On Track	•	20 04E		0		41,873		62,718		217 000
Off Track		20,845 36,060		0		398,249		434,309		217,090
Total Attendance		56,905		0		440,122		497,027		346,453 563,543
Total Attendance	_	30,303				440,122		497,027		303,343
Pari-Mutuel Handle										
Handle Breakdown by Source										
Live Handle - <u>Taxable</u>	\$	285,498	\$	-	\$	4,759,752	\$	5,045,250	\$	7,699,950
Simulcast Handle - <u>Non-Taxable</u>	\$	5,287,141	\$	-	\$	84,530,793	\$	89,817,934	\$	74,487,536
Teletracking Handle - <u>Taxable</u>	\$	112,357	\$	-	\$	119,409	\$	231,765	\$	249,831
Total Arizona Pari-Mutuel Handle	\$	5,684,996	\$	-	\$	89,409,954	\$	95,094,950	\$	82,437,317
Handle Breakdown by Location										
On Track Handle	\$	1,964,015	\$	-	\$	13,283,974	\$	15,247,989	\$	17,185,869
Off Track Handle	\$	3,720,981	\$	-	\$	76,125,980	\$	79,846,961	\$	65,251,448
Total By Location	\$	5,684,996	\$	-	\$	89,409,954	\$	95,094,950	\$	82,437,317
Average Handle Per Race Day	\$	15,748	\$	-	\$	249,053	\$	132,076	\$	227,886
Commingled (Export out of AZ)	\$	3,478,150	\$	-	\$	143,358,406	\$	146,836,556	\$	125,832,148
A Production of the Company										
Adjusted Handle for RWA	۲.	(457.002)	<u> </u>		۲.	(702 700)	,	(040,000)	۲.	(457.200)
Less: Paid by ADWs and Other Tracks Add: Live Handle - Other Tracks	\$	(157,882)		-	\$	(782,798)		(940,680)		(457,398)
	\$	119,409	\$	-	\$	-	\$	119,409	\$	35,281
Add: Simulcast Handle - Other Tracks	\$	-	\$	-	\$	-	\$	-	\$ ¢	79,763
Exceptions Total Adjusted Handle for RWA	<u>ې</u> د	(38,473)	¢	_	\$	(782,798)	\$	(821,272)	\$	(68,600)
Total Adjusted Hallule for KWA	ڔ	(30,473)	Ş	_	Ş	(702,730)	Ą	(021,272)	Ş	(410,934)
Adjusted Handle for State Tax										
Less: Live Off-Track - Other Tracks	\$	_	\$	_	\$	-	\$		\$	(79,763)
Exceptions	¢		\$	_	¢	_	\$		ب \$	(3,200)
Total Adjusted Handle for State Tax	Ś	_	\$		\$		\$	-	\$	(82,963)
	_		Τ				т			(02,000)
Total Handle for RWA	Ś	9.124 673	\$	_	Ś	231,985,561	Ś	241,110,234	Ś	207,858,511
Total Handle for State Tax		397,855	\$	_	\$	4,879,161	\$	5,277,016	\$	7,866,818
	•	301,000	т		,	.,,	•	-,,c	т.	.,,
State Revenues										
Regulatory Wagering Assessment (RWA)	\$	45,623	\$	-	\$	1,159,928	\$	1,205,551	\$	1,039,292
Gross 2% Live Pari-Mutuel State Tax	\$	7,957	\$	-	\$	97,587	\$	105,544	\$	157,337
Revenue Withheld - Charity Days	\$	-	\$	-	\$	1,323	\$	1,323	\$	4,421
Revenue Withheld - County Fair ²	\$	-	\$	-	\$	-	\$	-	\$	-
Hardship Tax Credit ³	Ś	_	\$	_	\$	_	\$	_	\$	10,171
Net 2% Live Pari-Mutuel State Tax	\$	7,957	\$	-	\$	96,264		104,221	\$	142,744
·			•					<u> </u>		
Returned to Wagering Public	Þ	4,157,179	\$	-	\$	67,097,653	\$	71,254,832	\$	60,870,278

COMMERCIAL HORSE TRACKS FYE 06/30/2021

Settlement to/from Host	\$ 350,208	\$ -	\$ 3,847,501	\$ 4,197,709	\$ 4,261,933
Track Mutuel Revenue					
Track Commission	\$ 1,139,958	\$ -	\$ 18,139,577	\$ 19,279,535	\$ 16,891,929
Breakage	\$ 29,861	\$ -	\$ 255,644	\$ 285,506	\$ 223,033
Capital Improvement Rebate	\$ -	\$ -	\$ -	\$ -	\$
Total Track Revenue	\$ 1,169,819	\$ -	\$ 18,395,222	\$ 19,565,041	\$ 17,114,962
Purses	\$ 526,960	\$ -	\$ 9,303,963	\$ 9,830,923	\$ 7,810,570

¹ Race Days do not include County Fair Dates

² Teletracking bets placed at other Tracks for County Fair races ³ As of May 13, 2016, "Credits awarded prior to Chapter 247 may still be used by horse racing tracks to offset pari-mutuel tax in future years." - FY 2017 Appropriations Report -Department of Gaming

COMMERCIAL GREYHOUND TRACKS

American Greyhound Racing and Tucson Greyhound Park FYE 06/30/2021

		AGP	TGP		FY 2021		FY 2020		
Race Days / Performances ¹									
Dark Day - Simulcast Only		283		362		645		584	
COVID-19 Guideline Restrictions		0		0		0		142	
Total Race Days		283		362		645	726		
Number of Races									
Simulcast Races	J	25,094 30,939		56,033		78,604			
Total Number of Races		25,094		30,939	39 56		78,604		
Attendance									
On Track	•'	21,487		16,415		37,902		17,783	
Off Track		35,572	35,572 31,774		67,346		61,563		
Total Attendance		57,059		48,189		105,248		79,346	
Pari-Mutuel Handle								_	
Handle Breakdown by Source									
Simulcast Races - Non-Taxable	\$	11,284,951	\$	4,300,348	\$	15,585,299	\$	13,525,998	
Total Arizona Pari-Mutuel Handle	\$	11,284,951	\$	4,300,348	\$	15,585,299	\$	13,525,998	
Handle Breakdown by Location								_	
On Track Handle	\$	2,481,331	\$	2,902,356	\$	5,383,687	\$	3,721,715	
Off Track Handle	\$	8,803,620	\$	1,397,992	\$	10,201,612	\$	9,804,282	
Total Arizona Pari-Mutuel Handle	\$	11,284,951	\$	4,300,348	\$	15,585,299	\$	13,525,997	
Average Handle Per Race Day	\$	39,876	\$	11,879	\$	51,756	\$	18,631	
State Revenues									
Regulatory Wagering Assessment (RWA)	\$	56,425	\$	21,502	\$	77,926	\$	67,630	
Returned to Wagering Public	\$	8,438,558	\$	3,412,798	\$	11,851,357	\$	10,329,290	
Settlement to/from Host	\$	371,178	\$	(18,500)	\$	352,678	\$	134,981	
Track Mutuel Revenue									
Track Commission	\$	2,457,269	\$	900,784	\$	3,358,053	\$	3,039,012	
Breakage	\$	17,945	\$	5,266	\$	23,211	\$	22,714	
Capital Improvement Rebate	\$	-	\$	-	\$	-	\$	-	
Capital Improvement AGP Non-Taxable	\$	-	\$	-	\$	-	\$		
Total Track Revenue	\$	2,475,214	\$	906,050	\$	3,381,264	\$	3,061,726	

¹ A.R.S. Title 5, 5-110 (H) - Notwithstanding any other law, live dog racing shall not be conducted in this state after December 31, 2016.

COUNTY FAIR RACES FYE 06/30/2021

County Fairs did not run in Fiscal Year 2021

	Santa Cruz	Cochise	Pima	Greenlee	La Paz	Yuma	FY 2021	FY 2020
Race Days / Performances	Santa Cruz County Fair & Rodeo Association	Cochise County Fair Association	Pima County Fair Horse Racing Comission	Greenlee County Fair	La Paz County Fair Association	Yuma County Fair Association	Total - All County Fair Racing	Total - All County Fair Racing
Live Race Days / Performances	0	0	0	0	0	0	0	6
Dark Day - Simulcast Only	0	0	0	0	0	0	0	0
Total Race Days	0	0	0	0	0	0	0	6
Number of Races								_
Live AZ Races	. 0	0	0	0	0	0	0	48
Simulcast Races	0	0	0	0	0	0	0	572
Total Number of Races	0	0	0	0	0	0	0	620
Attendance								
On Track	. 0	0	0	0	0	0	0	16,615
Off Track	0	0	0	0	0	0	0	6,809
Total Attendance	0	0	0	0	0	0	0	23,424
Pari-Mutual Handle								
Handle Breakdown by Source								
Live Handle - Taxable	\$ -	\$ -	\$ -	\$ -	\$ -	\$ -	\$ -	\$ 539,145
Simulcast Handle - Non-Taxable	\$ -	\$ -	\$ -	\$ -	\$ -	\$ -	\$ -	\$ 1,471,684
Teletracking Handle - <u>Taxable</u>	\$ -	\$ -	\$ -	\$ -	\$ -	\$ -	\$ -	\$ -
Total Arizona Pari-Mutuel Handle	\$ -	\$ -	\$ -	\$ -	\$ -	\$ -		\$ 2,010,829
Handle Breakdown by Location								
On Track Handle	· .	\$ -	\$ -	\$ -	\$ -	\$ -	\$ -	\$ 692,123
Off Track Handle	\$ -	\$ -	ς - \$ -	\$ -	\$ -	\$ -	\$ -	\$ 1,318,706
Total By Location	\$ -	\$ -	\$ -	\$ -	\$ -	\$ -	\$ -	\$ 2,010,829
Average Handle Per Race Day	ė -	\$ -	\$ -	\$ -	\$ -	\$ -	\$ -	\$ 335,138
Commingled (Export out of AZ)	\$ -	\$ -	\$ -	\$ -	\$ -	\$ -	\$ -	\$ 4,549,758
·		, -	, -	, -	, -	, -	, -	Ş 4,343,730
Adjustments to Handle for the RWA Less: ADWs and Other Tracks	\$ -	\$ -	\$ -	\$ -	\$ -	\$ -	ć	¢ (16.224)
Add: Live Handle - Other Tracks	; - ¢ -	\$ -	\$ - \$ -	\$ -	\$ - \$ -	\$ - \$ -	\$ - \$ -	\$ (16,224) \$ 4,533
Add: Simulcast - Other Tracks	\$ -	\$ -	\$ -	\$ -	\$ -	\$ -	\$ -	\$ 4,333
Total Adjustments	\$ -	\$ -	\$ -	\$ -	\$ -	\$ -	\$ -	\$ (11,691)
Total Handle for RWA	\$ -	\$ -	\$ -	\$ -	\$ -	\$ -	\$ -	\$ 6,548,896
State Brown								
State Revenues Regulatory Wagering Assessment (RWA)	\$ -	\$ -	\$ -	\$ -	\$ -	\$ -	\$ -	\$ 32,744
Gross 2% Live Pari-Mutuel State Tax	\$ -	· ·	\$ -	\$ -	\$ -	ċ	\$ -	•
Revenue Withheld - Charity Days	\$ -	\$ - \$ -	\$ - \$ -	\$ -	\$ - \$ -	; - ; -	\$ -	\$ 10,783 \$ -
Revenue Withheld - County Fair	, - \$.	- د -	\$ - \$ -	\$ -	\$ - \$ -	\$ - \$ -	\$ -	\$ 10,783
Hardship Tax Credit ¹	ċ	ċ	¢	ċ	\$ -	ċ	\$ -	7 10,703
Net 2% Live Pari-Mutuel State Tax	\$ -	\$ -	\$ -	\$ -	\$ -	\$ -		\$ -
	\$ -	\$ -	\$ -	· · · · · · · · · · · · · · · · · · ·	\$ -	<u>.</u>	\$ -	\$ 1,418,401
Returned to Wagering Public Settlement to/from Host	٠ -	\$ -	\$ -	\$ -	\$ -	\$ -	\$ - \$ -	\$ 1,418,401
	- ب	- پ	- ب	- ب	- ب	- ب	, -	905,200 ب
Track Mututal Revenue Track Commission	· ¢	\$ -	\$ -	\$ -	\$ -	\$ -	\$ -	\$ 415,710
Breakage	γ - \$ -	- خ -	\$ - \$ -	- خ -	\$ - \$ -	\$ -	\$ -	\$ 415,710
Capital Improvement Rebate	\$ -	\$ -	\$ -	\$ -	\$ -	\$ -	\$ -	7 7,713
Total Track Revenue	\$ -	\$ -	\$ -	\$ -	\$ -	\$ -	\$ -	\$ 420,429
		<u> </u>	<u> </u>	•	•	<u> </u>		<u> </u>
Purses	\$ -	\$ -	\$ -	\$ -	\$ -	\$ -	\$ -	\$ 244,072

¹ Rillito Racing, Inc. Hardship Credit Taken

ADVANCE DEPOSIT WAGERING FYE 06/30/2021

	TVG Network	Twin Spires	Xpressbet	FY 2021	FY 2020
Race Days / Performances					
Live Race Days / Performances	92	88	89	269	331
Dark Day - Simulcast Only	273	276	275	824	760
Total Wagering Days	365	364	364	1,093	1,091
Number of Races					
Live AZ Races	842	805	814	2,461	2,859
Simulcast Races	42,291	159,887	142,034	344,212	318,657
Total Number of Races	43,133	160,692	142,848	346,673	321,516
Pari-Mutuel Handle					
Handle Breakdown by Source					
Live Races - <u>Taxable</u>	\$ 460,964	\$ 115,022	\$ 245,286	\$ 821,272	\$ 359,164
Simulcast Races - Non-Taxable	\$16,739,545	\$ 5,236,421	\$ 8,907,104	\$ 30,883,070	\$ 18,983,093
Total Arizona Pari-Mutual Handle	\$17,200,508	\$ 5,351,443	\$ 9,152,390	\$ 31,704,342	\$ 19,342,257
Average Handle Per Race Day	\$ 47,125	\$ 14,702	\$ 25,144	\$ 86,970	\$ 17,729
State Revenues					
Regulatory Wagering Assessment (RWA)	\$ 86,003	\$ 26,757	\$ 45,762	\$ 158,522	\$ 96,711
Gross 2% Live Pari-Mutuel State Tax	\$ 9,219	\$ 2,300	\$ 4,906	\$ 16,425	\$ 7,183
Revenue Withheld - Charity Days	\$ -	\$ -	\$ -	\$ -	,
Revenue Withheld - County Fair	\$ -	\$ -	\$ -	\$ -	
Hardship Tax Credit - Rillito Park	\$ -	\$ -	\$ -	\$ -	\$ 39
Net 2% Live Pari-Mutuel State Tax	\$ 9,219	\$ 2,300	\$ 4,906	\$ 16,425	\$ 7,144
Returned to Wagering Public	\$13,140,190	\$ 4,043,860	\$ 7,015,749	\$ 24,199,800	\$ 14,739,368
Settlement to/from Host	\$ 625,474	\$ 224,092	\$ 300,788	\$ 1,150,354	\$ 641,176
ADW Mututal Revenue					
ADW Commission	\$ 3,344,507	\$ 1,057,443	\$ 1,821,309	\$ 6,223,259	\$ 3,867,775
Breakage	\$ 81,118	\$ 23,748	\$ 9,638	\$ 114,503	\$ 86,755
Total ADW Revenue	\$ 3,425,625	\$ 1,081,190	\$ 1,830,947	\$ 6,337,762	\$ 3,954,530







gaming.az.gov

21110 West Washington Street, Suite 450 Phoenix, Arizona 85007

(602) 771-4263